ARCHIVES



VERSITA



FOUNDRY ENGINEERING DOI: 10.2478/afe-2013-0001

ISSN (2299-2944) Volume 13 Issue 1/2013

Published guarterly as the organ of the Foundry Commission of the Polish Academy of Sciences

5 – 8

Influence of Vibrations During Crystallization on Mechanical Properties and Porosity of EN AC-AlSi17 Alloy

T. Ciućka

Department of Technology of Machinery and Automation, Faculty of Chipless Forming Technology, University of Bielsko-Biała, Willowa 2, 43- 300 Bielsko - Biała, Poland Corresponding author. E-mail address: tciucka@ath.bielsko.pl

Received 29.06. 2012; accepted in revised form 04.09.2012

Abstract

Today's industry aims at such situation, where number of defective products, so called defects shall approach to zero. Therefore, one introduces a various changes in technology of production, introduces improvements which would help in accomplishment of this objective. Another important factor is introduction of different type of testing, which shall help in assessment which factor has significant effect on quantity of rejects, and which one could be neglected. Existence of casting rejects is unavoidable; therefore a new ideas, technologies and innovations are necessary in the entire widely understood foundry branch, in order to minimize such adverse effect. Performance of tests aimed at unequivocal determination of an effect of vibrations during crystallization on mechanical properties and porosity of the EN AC-AlSi17 alloy was the objective of the present work. To do this, there were produced 36 castings from EN AC-AlSi17 alloy. All the castings underwent machining operations. Half of the casting was destined to strength tests, the other half served to determination of an effect of vibrations were divided into 12 groups, depending on amplitude of vibrations and tilt angle of metal mould during pouring operation.

Keywords: Fundamentals of foundry processes, Crystallization, Structural constituent, Porosity, ATD

1. Introduction

For the testing one prepared 36 specimens from EN AC-AlSi17 alloy, the specimens were poured in foundry laboratory of University in Bielsko – Biala. As the first sequence there were cast 18 specimens destined to determination an effect of vibrations during crystallization on phenomenon of porosity. Subsequently, one poured next 18 specimens destined to the testing aimed at determination of an effect of vibrations during crystallization on mechanical properties.

The tests were performed with not modified alloy, refined in temperature of 720° C. In the process of refinement one used

Rafal rafinator (hexachloroethan) in quantity 0,05%wt. of mass of the metallic charge.




Fig. 1. Batch of poured specimens



Fig. 2. Metal mould used to pouring of the tested specimens

The metal mould had a possibility of installation of a thermocouple, which served to permanent registration, in real time, of temperature of solidifying specimen. With use of measuring station of the ATD method one registered runs of crystallization for individual specimens. Results of the registration were presented in graphic form on crystallization diagrams from the ATD method [7, 8, 9,10]. The tests were performed in fixed conditions. One poured specimens of the investigated alloy in the following conditions: without vibrations, with 50% amplitude of the vibrations (0,4 mm), with 100% amplitude of the vibrations (0,8 mm), frequency of vibration of 50Hz, temperature of metal mould of 250°C, temperature of the alloy of 760°C. Half of the specimens (18) were poured in horizontal position, whereas the second half of the specimens were poured in metal mould tilted with 20° (Fig. 3). Three pieces of specimens for each series were produced. [12, 13]




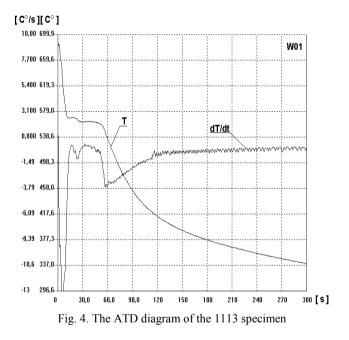
Fig. 3. Positioning of the metal mould during pouring

2. Methodology of the investigations


The paper presents test results of an effect of metal mould vibrations on crystallization of the investigated EN AC-AlSi17 alloy. The Table 1 below presents method of marking of the

specimens. In the Fig4. is shown an exemplary result of registration with use of the ATD method of the given specimen.

Aluminum industry has a great contribution to world-wide economy. Nowadays, aluminum is the second (after steel) the most popular and the most often used metal in the world [1]. For a few last decades its production has grown nearly ten times and is still growing. The aluminum owes its popularity to properties like corrosion resistance or thermal and electric conductivity. However, ratio of the strength to mass is the main property. Except advantages, the aluminum also features a disadvantage like the price is. Alloys of aluminum with silicon (so called silumins), which are characterized by good mechanical properties, find broad applications in electro-engineering, automotive, aircraft, precise, household equipment industry, and in many other industrial branches [2, 3, 4]. Contemporary tendencies striving after minimization of mass of structures should increase field of the application. [14]



Test bed to investigation of porosity of the alloy consisted of the NEOPHOT 32 metallographic microscope equipped with high resolution camera connected to computerized system of image analysis. Next, with use of the *MULTISCAN* program there were performed photos of the investigated specimens (Fig. 5). Successive stage consisted on generation, with use of the image analyzer system, an image of specimens' photos showing areas of porosity and contraction cavities only, on base of which the software could calculate surface area of the porosities and contraction cavities. [15]




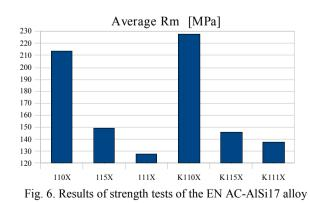


Fig. 5. Exemplary view of 01specimen together with generated by the image analyzer system surface of porosity

Table 1.

	0.1	
Marking	of the	specimens
i i ai ning	or the	speciments

Marking of the specimen	Vibrations[%]	Tilt angle of metal mould [deg]	Number of specimen in the series
1101	0	0	1
1102	0	0	2
1103	0	0	3
1151	50	0	1
1152	50	0	2
1153	50	0	3
1111	100	0	1
1112	100	0	2
1113	100	0	3
K1101	0	20	1
K1102	0	20	2
K1103	0	20	3
K1151	50	20	1
K1152	50	20	2
K1153	50	20	3
K1111	100	20	1
K1112	100	20	2
K1113	100	20	3



Results of the porosity tests are summarized in the Table 2.

Table 2.

List of superficial porosity test results

Marking of the specimen	Porosity surface area [cm ²]	Percentage share [%]	Porosity average surface area [cm ²]
1101	1,34	0,21	
1102	1,16	0,19	1,28
1103	0,97	0,15	
1151	2,07	0,33	_
1152	0,93	0,16	1,42
1153	1,28	0,20	
1111	1,12	0,18	
1112	0,83	0,13	0,95
1113	0,91	0,14	
K1101	0,72	0,12	
K1102	0,75	0,12	0,77
K1103	0,83	0,13	
K1151	1,34	0,21	_
K1152	0,97	0,15	1,18
K1153	1,23	0,2	-
K1111	0,84	0,13	
K1112	0,83	0,13	0,86
K1113	0,92	0,14	-

Table 3.

Results of strength tests of the EN AC-AlSi17 alloy

	Rm [MPa]	F[kN]	Ø [mm]	Specimen No.
40				opeennen 140.
	240	40	15	1101
206 214	206	36,5	14,9	1102
:06	206	36	15	1103
99	199	34	14,8	1151
24 149	124	22,5	14,9	1152
25	125	22,5	15	1153
12	112	19,5	14,8	1111
59 128	159	28	15	1112
13	113	20,05	14,9	1113
40	240	40	14,8	K1101
230 228	230	38,5	14,8	K1102
15	215	37,5	15	K1103
45	145	25,3	14,9	K1151
37 146	137	24,2	15	K1152
56	156	27,2	14,9	K1153
45	145	25,5	15	K1111
28 138	128	22,6	15	K1112
42	142	24,9	14,9	K1113

3. Conclusions

Presented work shows impact of vibrations of casting mould in course of crystallization on porosity and mechanical properties of the EN AC-AlSi17 alloy.

Results of investigation of porosity's surface area are illustrated by the following figures:

Table 4.

Results porosity surface area of the EN AC-AlSi17 alloy

Comparison of the specimens	Porosity surface area
115X/110X	Reduction with 10%
111X/110X	Growth with 34%
111X/115X	Growth with 49%
K115X/K110X	Growth with 8%
K111X/K110	Growth with 11%
K1111X/K115X	Growth with 37%
K110X/110X	Reduction with 11%
K115X/110X	Growth with 8%
K111X/110X	Reduction with 33%
K115X/115X	Growth with 20%
K111X/111X	Growth with 10%

- > Examining effect of vibrations on size of surface area of porosity we can conclude that vibrations have advantageous effect, because together with growth of vibrations we can notice reduction of size of surface area of porosity [table 2, table 4].
- Making comparison of porosity in specimens poured without vibrations and specimens poured with 0% amplitude of vibrations we can see 10% smaller surface area of porosity.
- If, additionally to vibrations we tilt the metal mould with 20° , the reduction amounts to as many as 33%.
- The smallest surface area of porosity was obtained for 0% amplitude of vibrations and tilt angle of 20° .
- The experiments have confirmed that for the EN AC-AlSi17 alloy the highest growths of tensile strength occur at 0% amplitude of vibrations [table 5].
- > Results of the experiments show, that the smallest porosity occurs at 0% amplitude of vibrations tilt angle of 20° .

Table 5.

esults R _m tensile strength of the	•
Comparison of the specimens	Rm tensile strength
115X/110X	Reduction with 43%
111X/110X	Reduction with 88%
111X/115X	Reduction with 65%
K115X/K110X	Reduction with 56%
K111X/K110X	Growth with 3%
K111X/K115X	Growth with 6%
K110X/110X	Reduction with 4%
K50X/110X	Growth with 6%
K111X/115X	Growth with 55%
K115X/115X	Growth with 2%
K111X/111X	Reduction with 9%

- > During crystallization, vibrations have also advantageous effect on mechanical properties.
- \triangleright Amplitude of vibrations have also effect on R_m tensile strength. At 0% amplitude we can obtain a growth of the strength with about 11% (table 5).
- Tilt of the metal mould does not have so much strong effect on the strength as on porosity.

References

- [1] Górny, Z. (1992). Casting alloys of non-ferrous metals. WNT, Warszawa (in Polish).
- [2] Mondolfo, L. F. (1976). Aluminium alloys. Structure and Properties. Butter Wooths, London, Boston.
- [3] Pietrowski, S. (1997). Piston silumins. Krzepniecie metali i stopów, Vol. 29, PAN Katowice (in Polish).
- [4] Kojima, Y. (2000). Platform Science and Technology for Advanced Magnesium Alloys. Material Science Forum, 350-351, Trans Tech Publications, Switzerland, 3-18.
- [5] Pietrowski, S. (2001). Silumins. Wydawnictwo Politechniki Łódzkiej, Łódź (in Polish).
- [6] Wasilewski, P. (1993). Silumins Modification and its effect on structure and properties, Krzepnięcie metali i stopów, Vol. 21, PAN Katowice (in Polish).
- [7] Ciućka, T. (2005). Registration of crystallization of AlSi20CuNiAK20 casting allov with ATND method. Archives of Foundry Engineering. 5(17), 45-50.
- [8] Ciućka, T. (2006). Crystallization curves of syntetic casting alloy on base of aluminum AlCu7Ni5Fe3. Archives of Foundry Engineering. 49-54.
- [9] Ciućka, T. (2006). Registration of crystallization of AG51 (AlMg5Si1) casting alloy with ATND method. Archives of Foundry Engineering. 6(18), 191-196.
- [10] Binczyk, F. & Śleziona, J. (2010). Effect of modyfication on the properties of IN-713C alloy. Archives of Foundry Engineering. 9-12.
- [11] Krajewski, W.K., Zak, P.L., Orava, J., Greer, A.L. & Krajewski, P.K. (2012). Structural stability of the highaluminium zinc alloys modified with Ti addition. Archives of Foundry Engineering. 61-66.
- [12] Medlen, D. & Bolibruchova, D. (2012) The influence of remelting on the properties of AlSi6Cu4 alloy modified by antimony. Archives of Foundry Engineering. 12(1), 81-86. DOI: 10.2478/v10266-012-0016-y.
- [13] Walasek, A. & Szajnar, J. (2012). The mechanism of the surface alloy layer creation for cast steel. Archives of Foundry Engineering. 12(1),115-118. DOI: 10.2478/v10266-012-0022-0.
- [14] Ignaszak, Z. (2011). Contribution to determination of the life time of chemically self-hardening mould sand. Archives of Foundry Engineering. 11(4), 55-60.
- [15] Pezda, J. (2011). Predicting of mechanical properties of EN AB-46000 alloy subjected to dispersion hardening. Archives of Foundry Engineering. 11(4), 103-108.